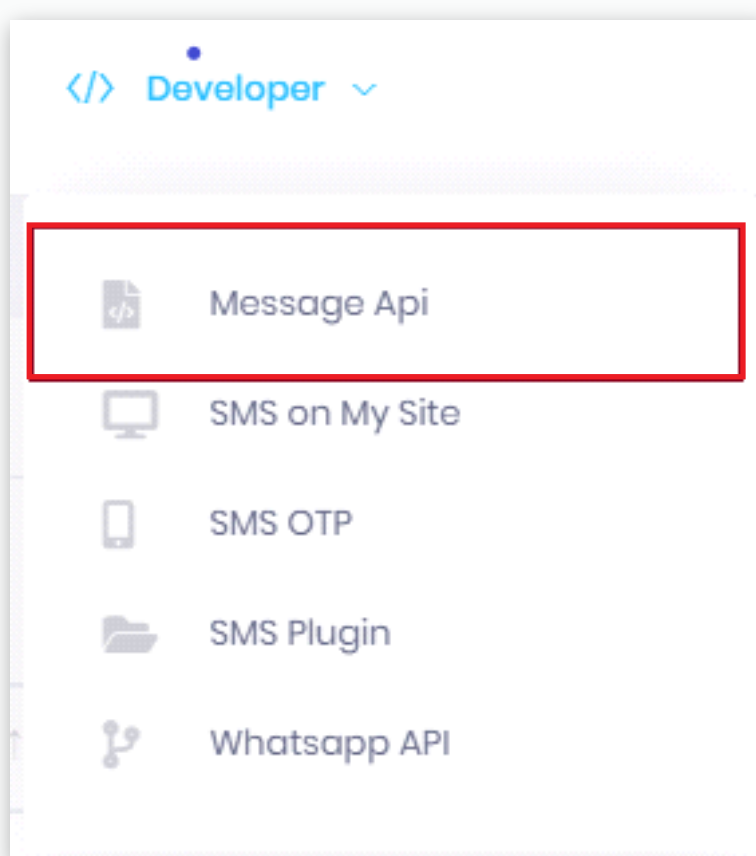


Message API Key Generation

1

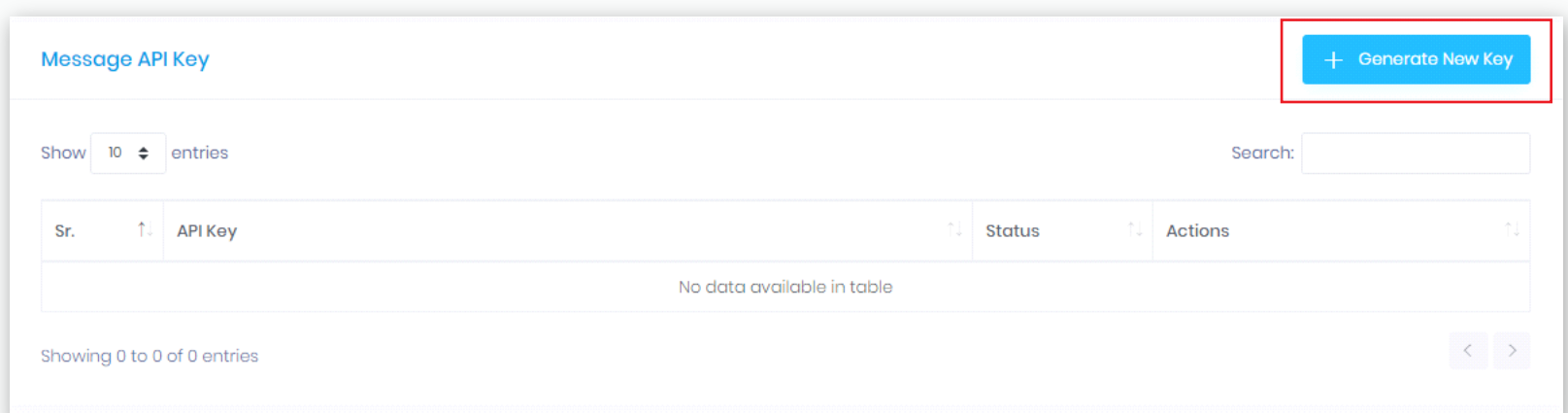
For Message API key generation

Click on Message API in developer Option



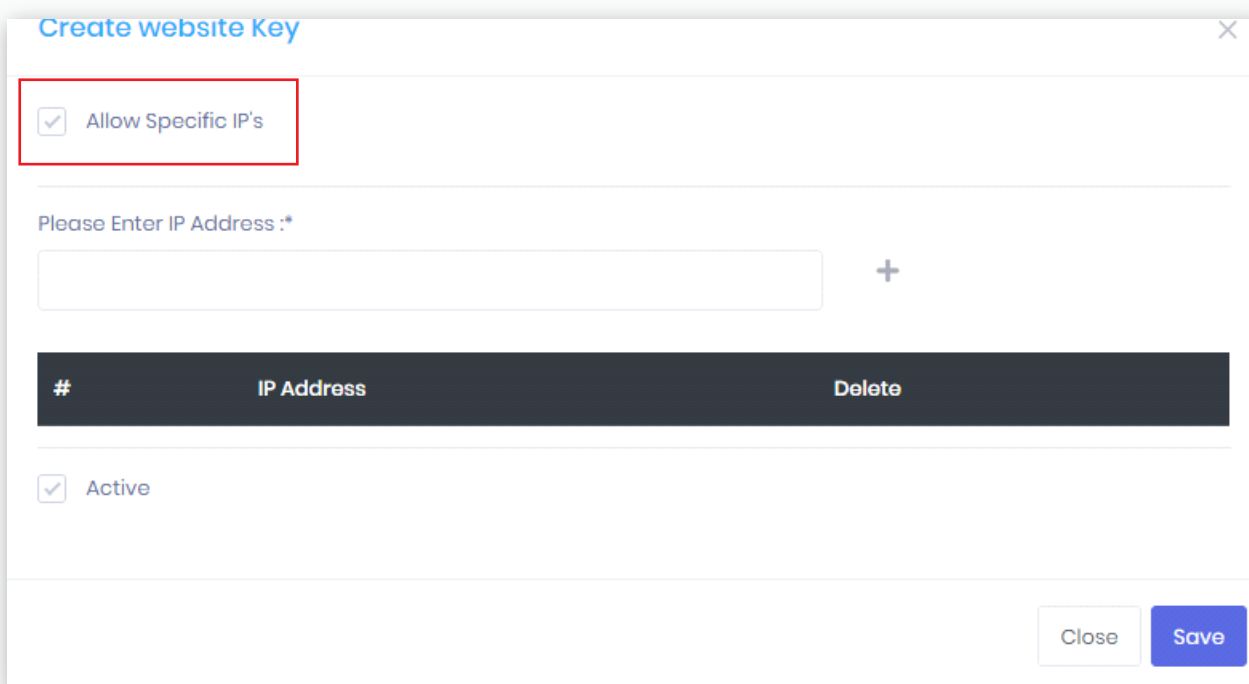
2

Creating new key click on generate new key button



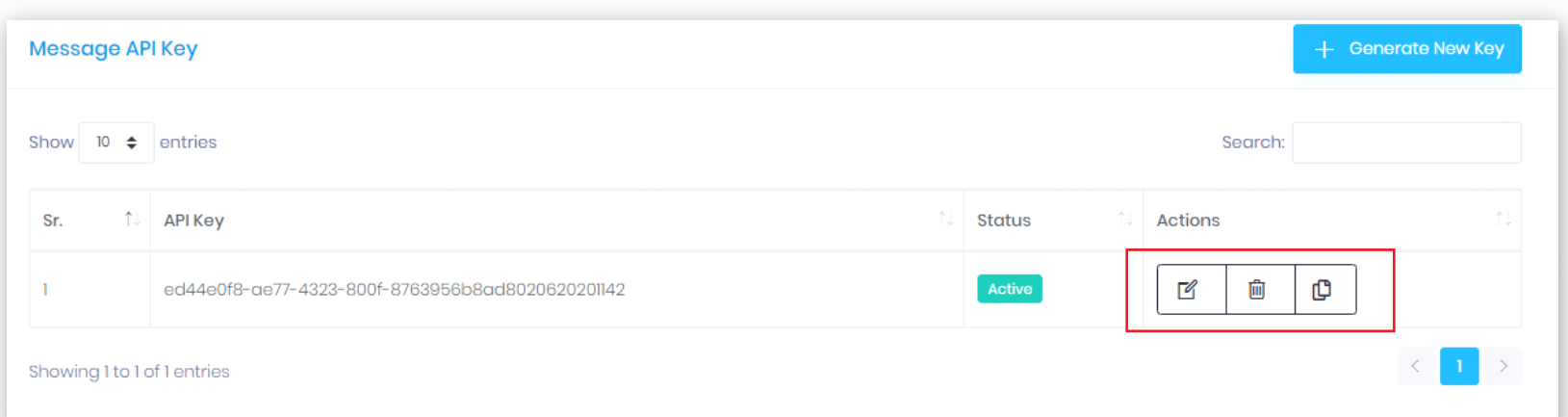
3

You can allow specific IP Address for access



4

You can edit, delete and copy key in action menu



1 Use API key

<https://sms-gateway-url/MessageApi/SendSMS?Apikey=eds-dae774323800f87639501142&mobilenumber=xxxxxxxxx&message=xxxxxxx&senderid=FIND-DEFAULT&>

Parameters Required – all fields required:

Parameter	Type	Description	Example
Apikey	string	Your registered website key	Rhanrandomke23ksn
mobilenumber	string	Register user API key	exampleitcompanycom
message	string	<ul style="list-style-type: none"> Message should be in proper URL encoded format Maximum message parts allowed 6 	Hi text sms
senderid	string	Min 11 character. buy sender id if you want to send your company name – default Abtxt	abtxt
type	int	<ul style="list-style-type: none"> 0 for Normal text message 1 for Flash message 2 for Unicode message 4 for WhatsApp 	0

Note: All text information in message should be properly URL encoded.

```
it will return following response
{
  "success": false | true,
  "status": "1703:Invalid user name OR password."
}
```

Error status code

1701:Success, Message Submitted Successfully, In this case you will response 1701|<-CELL_NO>:<MESSAGE ID>, The message Id can then be us later to map the delivery reports to this message.

1702:Invalid URL Error, This means that one of the parameters was or left blank

1703:Invalid value in username or password field

1704:Invalid value in "type" field

1705:Invalid Message

1706:Invalid Destination

1707:Invalid Source (Sender)

1708:Invalid value for "dlr" field

1709:User validation failed

1710:Internal Error

1025:Insufficient Credit

1726:Blocked Network Or Mobile Number

1727:Invalid SendLater Parameter value

1730:Invalid WhatsApp Response